Introducing Transit Insights

TransitCenter



Your new go-to transit data explorer

Mary Buchanan, TransitCenter Research Associate @Mary_LBee / @TransitCenter / @axismaps

The Seattle Times

Transit ridership continues to grow in central Seattle, while solo car commutes decline

Los Angeles Times

Ridership on Metro fell to the lowest level in more than a decade

What's happening with transit ridership?

How should transit agencies react to rider demands?

???

AIRNEWYORK

Riders demand better service on C, A lines

Los Angeles Times

Transit-oriented development? More like transit rider displacement

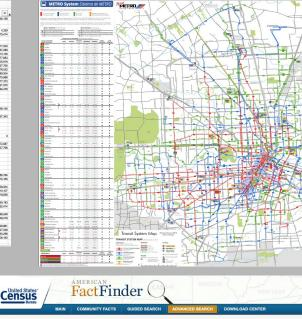
STREETSBLOG DENVER

Denver's Buses and Trains Are Not Useful to Most People. A New Book Shows Why.

Human Transit The professional blog of public transit consultant Jarrett Walker.

Basics: The Ridership - Coverage Tradeoff

	Α.			E			G	н		-			-	,		N		0	Р
	NTD IC V	digit v Agency		* Reporter Type	Ŧ		UZA Name	▼ Mod ▼	T	JANO2				APR02		MAY02	JUN02		
	00001	0001 King County Department of Transportation		Full Reporter			Seattle, WA	DR	PT	746,1	58	656,324	726.578		736,975		745,158	696,633	740,150
	00001	0001 King County Department of Transportation		Full Reporter			Seattle, WA	DT	PT										
	00001	0001 King County Department of Transportation		Full Reporter			Seattle, WA	FB	DO										
	00001	0001 King County Department of Transportatio		Full Reporter			Seattle, WA	LR	DO	2,6		2,634	2,916		2,840		2,927	3,859	4,32
	00001	0001 King County Department of Transportatio		Full Reporter			Seattle, WA	MB	DO	2,878,5	49	2,558,164	2,840,121		2,855,047	2	899,399	2,714,672	2,875,41
	00001	0001 King County Department of Transportation		Full Reporter			Seattle, WA	MB	PT										
	00001	0001 King County Department of Transportation		Full Reporter			Seattle, WA	SR	DO										
	00001	0001 King County Department of Transportation		Full Reporter			Seattle, WA	TB	DO	315,4		281,498	312,856		392,397		315,193	301,878	317,03
0	00001	0001 King County Department of Transportation		Full Reporter			Seattle, WA	VP	DO	867,2		749,022	827,867		867,299		867,289	788,444	867,28
1	00002	0002 Spokane Transit Authority	Active	Full Reporter			Spokane, WA	DR	DO	119,1		103,021	111,381		112,203		122,236	104,996	113,14
2	00002	0002 Spokane Transit Authority	Active	Full Reporter			Spokane, WA	DR	PT	87,2		81,849	90,929		88,803		81,682	77,284	77,68
3	00002	0002 Spokane Transit Authority	Active	Full Reporter			Spokane, WA	MB	DO	399,0		365,515	399,421		407,805		413.353	385,299	405.91
4	00002	0002 Spokane Transit Authority	Active	Full Reporter			Spokane, WA	VP	DO	31,6		28,512	30,010		30,061		30,958	25,761	27,78
5	00003	0003 Pierce County Transportation Benefit Are		Full Reporter			Seattle, WA	DR	DO	83,2		75,336	82,917		86,313		86,253	73,251	78,03
6	00003	0003 Pierce County Transportation Benefit Are		Full Reporter			Seattle, WA	DR	PT	177,0		171,422	180,647		177,076		181,598	174,290	189,004
7	00003	0003 Pierce County Transportation Benefit Are		Full Reporter			Seattle, WA	MB	DO	763,0		685,859	750,598		756,223		765,947	727,341	775,68
8	00003	0003 Pierce County Transportation Benefit Are		Full Reporter			Seattle, WA	VP	DO	278.1		257,060	268,320		279,468		281,320	290,693	277,37
9	00005	0005 Evenett Transit	Active	Full Reporter			Seattle, WA	DR	DO	22,4		19,068	21,431		21,570		21,570	20,580	21,57
ō.	00005	0005 Evenett Transit	Active	Full Reporter			Seattle, WA	MB	DO	94,4	76	85,333	94,475		91,425		94,476	91,428	94,47
1	00006	0006 Yakima Transit	Active	Full Reporter			Yakima, WA	CB	PT										
2	00006	0006 Yakima Transit	Active	Full Reporter			Yakima, WA	DR	PT										
3	00006	0006 Yakima Transit	Active	Full Reporter			Yakima, WA	MB	DO										
4	00006	0006 Yakima Transit	Active	Full Reporter			Yakima, WA	VP	DO										
12345	00007	0007 Lane Transit District	Active	Full Reporter			Eugene, OR	DR	PT	57.7	33	53,830	58,093		58,067		63,434	57,835	59,54
6	00007	0007 Lane Transit District	Active	Full Reporter			Eugene, OR	DT	PT										
7	00007	0007 Lane Transit District	Active	Full Reporter			Eugene, OR	MB	DO	342,2	54	295,906	293,630		280,848		290,807	279,301	257,34
8	00007	0007 Lane Transit District	Active	Full Reporter		151	Eugene, OR	MB	PT										
9	00007	0007 Lane Transit District	Active	Full Reporter			Eugene, OR	RB	DO										
õ	00007	0007 Lane Transit District	Active	Full Reporter			Eugene, OR	VP	PT										
î.	00008	0008 Tri-County Metropolitan Transportation D	is Active	Full Reporter		24	Portland, OR-WA	CR	PT										
2	00008	0008 Tri-County Metropolitan Transportation D	is Active	Full Reporter		24	Portland, OR-WA	DR	PT		0	0	0		0		a	a	0
3	00008	0008 Tri-County Metropolitan Transportation D		Full Reporter			Portland, OR-WA	DT	PT										
4	00008	0008 Tri-County Metropolitan Transportation D		Full Reporter			Portland, OR-WA	LR	DO	299,3		244,536	271,005		265,348		271,681	262,495	272,587
5	00008	0008 Tri-County Metropolitan Transportation D	is Active	Full Reporter		24	Portland, OR-WA	MB	DO	2,033,2	58	1,946,615	2,003,437		2,000,138	2	034.012	1,990,610	2,037,798
6	00008	0008 Tri-County Metropolitan Transportation D	is Active	Full Reporter		24	Portland, OR-WA	SR	DO										
7	00008	0008 Tri-County Metropolitan Transportation D	is Active	Full Reporter		26	Portland, OR-WA	YR	PT										
В	00011	0011 Valley Regional Transit	Active	Full Reporter		108	Boise City, ID	DR	DO										
8 9	00011	0011 Valley Regional Transit	Active	Full Reporter		108	Boise City, ID	DR	PT										
0	00011	0011 Valley Regional Transit	Active	Full Reporter		108	Boise City, ID	MB	DO										
1	00011	0011 Valley Regional Transit	Active	Full Reporter		108	Boise City, ID	MB	PT										
2	00012	0012 Municipality of Anchorage - Public Trans	xx Active	Full Reporter		149	Anchorage, AK	DR	PT	85,7	76	83,352	83,781		92,996		92,921	81,318	85,784
3	00012	0012 Municipality of Anchorage - Public Trans		Full Reporter		149	Anchorage, AK	MB	DO	168,2	10	162,259	167,807		174,397		174,770	171,800	174,10
4	00012	0012 Municipality of Anchorage - Public Trans		Full Reporter		149	Anchorage, AK	MB	PT										
5	00012	0012 Municipality of Anchorage - Public Trans	xi Active	Full Reporter			Anchorage, AK	VP	PT	40.5	71	35.011	39,467		38.871		40.351	36.380	38.50
6	00016	0016 RiverCities Transit	Active	Full Reporter			Longview, WA-OR	DR	PT	10.5	63	10,005	10,467		10,622		10,770	9.697	90,90
7	00016	0016 RiverCities Transit	Active	Full Reporter			Longview, WA-OR	MB	DO	18.5	00	16,951	18,227		18,831		19,009	17,902	18.82
8	00016	0016 RiverCities Transit	Active	Full Reporter			Longview, WA-OR	VP	DO										
9	00018	0018 Ben Franklin Transit	Active	Full Reporter			Kennewick-Pasco, W.	A DR	DO	45.8	56	43,130	45.090		48.257		48.395	42.575	60.1%
0	00018	0018 Ben Franklin Transit	Active	Full Reporter			Kennewick-Pasco, W.		PT	34.8	36	32.034	33,304		33,785		35.227	35.495	52,45
	00018	0018 Ben Franklin Transit	Active	Full Reporter			Kennewick-Pasco, W.		PT										
2	00018	0018 Ben Franklin Transit	Active	Full Reporter			Kennewick-Pasco, W.		DO	198.2	55	100.026	107.914		197,306		199.019	187.243	195.20
3	00018	0018 Ben Franklin Transit	Active	Full Reporter			Kennewick-Pasco, W.		DO	141.5		108.094	163,626		156,200		105.042	153.411	148,21
£.	00019	0019 Intercity Transit	Active	Full Reporter			Ohmpia-Lacey, WA	CB	DO	1410	-		100,000						1400
4	00019	0019 Intercity Transit	Active	Full Reporter			Olympia-Lacey, WA	DR	DO	33.6	61	29,899	32.123		31.681		32.634	28.947	29.88
8	00019	0019 Intercity Transit	Active	Full Reporter			Olympia-Lacey, WA	MB	00	141.2		128,215	196,422		141 209		141,249	134,768	117.53
7	00019	0019 Intercity Transit	Active	Full Reporter			Olympia-Lacey, WA	VP	00	91.0		88,639	93,109		99.622		96,690	92,213	93,296
8	00020	0020 Kitsan Transit	Active	Full Reporter			Bremerton, WA	DR	00	105.0		98,905	110,200		113,702		114.430	111,285	100,100
ğ.,	00020	0020 Kitsap Transit	Active	Full Reporter			Bremerico, WA	DT	PT	1003	~	36,500	195500						100,100
							areine un, min												



Search - Use the options on the left (topics, geographies, ...) to narrow your search results

3

Your Selections

Topics (age, income, year, dataset, ...)

'Your Selections' is empty

load search | save search

Search using the options below:

Geographies (states, counties, places, ...)

Race and Ethnic Groups (race, ancestry, tribe)

EEO Occupation Codes

(executives, analysts, ...)

Industry Codes (NAICS industry,]

METRO System Sistema de METRO

To search for tables and other files in American FactFinder:

Select one or more Search Results and click View

1 Enter search terms and an optional geography and click GO topic or table name state, county or place (optional)



	ellaire de sema				ound	/		
Mission Bend Transit Conter	Bellaire & Dairy Ashford	Bellaire & Wilcrest	Bellaire & Gessner	Plaz Americas Shopping Center	Bellaire & Hillcroft	Bellaire Transit Center	Bellaire & Stella Link	TMC Transit Center
0	0	0	0	0	0	0	0	9
3:55a 4:15 (3:55a) 4:45 (3:50a) 5:40 (3:50a) 6:40 (3:50a) 6:40 (3:50a) 6:40 (3:50a) 6:40 (3:50a) 6:40 (3:50a) 6:40 (3:50a) 6:40 (3:50a) 7:70 (3:50a)	4.23 4.36 5.02 5.53 5.54 5.58 5.58 6.18 6.28 6.38 6.58 6.58 6.58 6.58 6.58 6.58 6.58 6.5	4:11am 4:316 5:16 5:16 5:16 5:31 5:56 5:06 6:06 6:26 5:56 6:06 6:26 6:26 6:26 6:26 6:26 6:26 6:2	4:21am 4:416 5:56 5:41 5:56 6:36 6:36 6:36 6:36 6:36 6:36 6:36	4.27am 4.477 5.127 5.127 5.127 5.127 5.127 5.147 6.022 6.12 6.12 6.12 6.12 6.12 6.12 6.12 6.	4:33un 4:55 5:28 5:28 5:58 6:08 6:08 6:28 6:39 6:18 6:28 6:39 6:49 9:50 7:79 9:56 10:11 8:21 9:52 9:52 9:52 9:52 9:52 9:52 10:28 9:52 9:52 9:52 10:28 9:52 9:52 9:52 9:52 9:52 9:52 9:52 9:52	4-42am 5-02 5-17 5-17 5-17 5-17 5-17 5-17 5-17 5-17	4-50am 5-10 5-10 5-55 5-55 6-45 6-25 6-45 6-35 6-45 7-77 7-77 7-77 7-77 7-77 7-77 8-19 9-20 9-20 9-20 9-20 9-20 9-20 9-20 9-21 10-43 10-4	5.01am 5.221 5.251 6.364 6.364 6.364 6.356 6.364 6.356 6.364 6.356 8.322 8.322 9.32 9.32 9.32 9.32 9.32 9.32 9.32
12:45 1:00 1:15	12:54 1:09 1:24	1:03 1:18 1:33	1:13 1:28 1:43	1:19 1:34 1:49	1:25 1:40 1:55	1:49 2:04	1:42 1:57 2:12	1:53 2:08 2:23

December 2018 Monthly Ridership Report

Ridership Summary | Executive Summary | Local Bus | Red Routes | Blue Routes | Green Routes | Other Rou Community Connector | Light Rail | Park & Ride

METRO *fares* schedules & Alerts Fares

Note: For optimal results, we recommend you view this website with the most current Web browsers

December 2018 (Fiscal Year 2019) Ridership Summary

ABOUT METRO

Monthly Total Ridership

Monthly Total Ridership	Lo	cal Netwo		Commuter Network	Entire Network
December	Local Bus	Light Rail	Total	Park & Ride	Grand Total
2018	4,679,787	1,336,979	6,016,766	485,298	6,502,063
2017	4,613,832	1,309,054	5,922,886	489,719	6,412,605
Change	65,955	27,925	93,880	-4,421	89,458
Percent	1%	2%	2%	-1%	1%

Average Daily Ridership

Average Weekday	Loca	al Netwo		Commute r Network	
December	Local Bus	Light Rai	Total	Park & Ride	Grand Total
2018	184 761	54 819	239 580	27,118	266 698

Get in touch @Mary_LBee / @TransitCenter / ridership@transitcenter.org

	-	В		С	D	E		F	G	н	1	-	J	к		L	м		4	0	Р
Ļ	NTD IE N		Agency			Reporter Type	Ŧ		UZA Name		v , v	JANOZ	T FEE	902 V	MAR02	T APRE			JUNE2	JUL 02	
	00001	00	01 King County Depa	rtment of Transportation	Active	Full Reporter			Seattle, WA	DR	PT		746,158	666.324		726,578	736,93	4	746,158	696,633	746,158
	00001			rtment of Transportation		Full Reporter			Seattle, WA	DT	PT										
	00001			riment of Transportation		Full Reporter			Seattle, WA	FB	DO										
	00001			riment of Transportation		Full Reporter			Seattle, WA	LR	DO		2,655	2,634		2,916	2,8		2,927	3,859	4,329
	00001			rtment of Transportation		Full Reporter			Seattle, WA	MB	DO		2,878,549	2,558,164		2,840,121	2,855,04	17	2,899,399	2,714,672	2,875,414
	00001			rtment of Transportation		Full Reporter			Seattle, WA	MB	PT										
	00001			riment of Transportation		Full Reporter			Seattle, WA	SR	DO										
	00001			riment of Transportation		Full Reporter			Seattle, WA	TB	DO		315,455	281,498		312,856	310,35		316,193	301,878	317,033
0	00001			rtment of Transportation		Full Reporter			Seattle, WA	VP	DO		867,299	749,022		827,867	867,28		867,299	788,444	867,289
	00002		02 Spokane Transit A		Active	Full Reporter			Spokane, WA	DR	DO		119,173	103,021		111,381	112,20		122,236	134,936	113,148
2	00002		02 Spokane Transit A		Active	Full Reporter			Spokane, WA	DR	PT		87,277	81,849		90,929	88,80		81,682	77,284	77,683
3	00002		02 Spokane Transit A		Active	Full Reporter			Spokane, WA	MB	DO		399,642	365,515		399,421	407,60		413,353	385,299	405.918
	00002		02 Spokane Transit A		Active	Full Reporter			Spokane, WA	VP	DO		31,677	28,512		30,010	30,00		30,958	25,761	27,765
5	00003			reportation Benefit Area		Full Reporter			Seattle, WA	DR	DO		83,215	75,336		82,917	86,31		86,253	73,251	78,032
5	00003			reportation Benefit Area		Full Reporter			Seattle, WA	DR	PT		177,048	171,422		180,647	177,00		181,508	174,290	189,004
7	00003	00	03 Pierce County Tra	reportation Benefit Area	Active	Full Reporter			Seattle, WA	MB	DO		763,005	685,899		750,598	756,22		765,947	727,341	775,688
8	00003			reportation Benefit Area		Full Reporter			Seattle, WA	VP	DO		278,139	257,060		268,320	279,4		281,320	290,693	277,373
9	00005		05 Evenett Transit		Active	Full Reporter			Seattle, WA	DR	DO		22,421	19,008		21,431	21,5		21,570	20,580	21,570
9	00005		05 Evenett Transit		Active	Full Reporter			Seattle, WA	MB	DO PT		94,475	85,333		94,475	91,43	8	94,475	91,428	94,476
1.			06 Yakima Transit		Active	Full Reporter			Yakima, WA	CB											
2	00006		06 Yakima Transit		Active	Full Reporter			Yakima, WA	DR	PT										
01234567890123456789	00006		06 Yakima Transit		Active	Full Reporter			Yakima, WA	MB	DO										
ŝ.	00006		06 Yakima Transit		Active	Full Reporter			Yakima, WA	VP	DO										
<u>b</u> .	00007		07 Lane Transit Distr		Active	Full Reporter			Eugene, OR	DR	PT	_	57,733	53,600		58,093	58,00	17	63,434	57,835	59,145
ь.	00007		07 Lane Transit Distr		Active	Full Reporter			Eugene, OR	DT	PT DO										
<u>(</u>	00007		07 Lane Transit Distr 07 Lane Transit Distr		Active	Full Reporter			Eugene, OR	MB	PT		342,294	296,906		293,630	290,84	8	290,807	279,301	257,343
B.,	00007				Active	Full Reporter			Eugene, OR												
9.			07 Lane Transit Distr		Active	Full Reporter			Eugene, OR	RB	DO										
9.	00007		07 Lane Transit Distr		Active	Full Reporter			Eugene, OR	VP	PT										
1	00008			olitan Transportation Dis		Full Reporter			Portland, OR-WA	CR	PT		0			0		0	0	0	0
Ξ.	00008			olitan Transportation Dis		Full Reporter				DR	PT		0	0		0		0	a	a	0
3	00008			olitan Transportation Dis		Full Reporter			Portland, OR-WA	DT LB	00	-	269.327	244.536		221.005	265.3		271.681	282,495	222.587
2	00008			olitan Transportation Dis		Full Reporter			Portland, OR-WA	MB	00		209.327	244,536		2/1,005	265.3		2/1,681	282,499	
<u>e</u> .	00008			olitan Transportation Dis		Full Reporter Full Reporter			Portland, OR-WA Portland, OR-WA	SB	DO		2,033,256	1,846,679		2,003,437	2,000,1	8	2.034.012	1,900,610	2,037,798
<u></u>	00008			olitan Transportation Die olitan Transportation Die		Full Reporter			Portand, OR-WA	YR	PT	-									
<u>.</u>	00011		11 Valley Regional Tr		Active	Full Reporter			Base City, ID	DR	DO	-									
	00011		11 Valley Regional Tr 11 Valley Regional Tr		Active	Full Reporter			Boise City, ID	DR	PT										
0	00011		11 Valley Regional Tr 11 Valley Regional Tr		Active	Full Reporter			Boise City, ID	MR	00	-									
1	00011		11 Valley Regional Tr 11 Valley Regional Tr		Active	Full Reporter			Boise City, ID	MB	PT										
2	00012			thorage - Public Transpo		Full Reporter			Anchorage AK	DR	PT	-	65.375	83.352		43,781	92.96		92.921	41,218	85.784
3	00012			chorage - Public Transpo chorage - Public Transpo		Full Reporter			Anchorage, AA.	MB	DO	-	168,210	162,259		167,807	174.3		174.770	171,800	174,105
4	00012			chorage - Public Transpo chorage - Public Transpo		Full Reporter			Anchorage, AK	MB	PT	-	100,210	162,259		107,007	174,8	W	174,770	171,800	174,199
ŝ	00012			shorage - Public Transpo shorage - Public Transpo		Full Reporter			Anchorage, AK	VP	PT	-	40.971	35.011		39.447	38.6		43.351	36,380	38.504
6 6	00012		12 Internet party of Person 16 RiverCities Trans		Active	Full Reporter			Longview, WA-OR	DB	PT	-	10.563	10,005		10.467	30,01		10.770	9.697	30,504
7	00016		16 RiverCities Trans		Active	Full Reporter			Longview, WA-OR	MB	po		18,500	16.951		18,227	18.62		19,009	17,902	18,826
B	00016		16 RiverCibes Trans 16 RiverCibes Trans		Active	Full Reporter			Longview, WA-OR	MB	00	-	160500	16,961		19,627	14.6		19344	17,802	58,826
	00018		16 RiverCibes Trans 18 Rep Eranklin Trans		Active	Full Reporter			Kennewick-Paeco, W.		00	-	45.856	43 130		45.090	41.2		48 348	42 525	60 123
	00018		18 Ben Franklin Tran 18 Ben Franklin Tran		Active	Full Reporter			Kernewick-Pasco, W.		PT	-	45,000	43,130		33,304	33.75		35.227	35,495	62,414
	00018		18 Ben Franklin Tran		Active	Full Reporter			Kennewick-Pasco, W.		PT	-	JA (020	32,034		20,009	34,76	~	June 1	Jun (190	02,414
	00018		18 Ben Franklin Tran		Active	Full Reporter			Kennewick-Pasco, W.		DO	-	198,255	100.026		107,914	197.36	4	199.019	187,243	195,249
ŝ	00018		10 Den Franklin Tran		Active	Full Reporter			Kernewick-Pasco, W.		po	-	141,518	108.094		163.626	156,20		105.042	153,411	190,249
2	00019		19 Intercity Transit		Active	Full Reporter			Olympia-Lacey, WA	CB	po	-		100,084		100,009	100,20	-	reasonal	resolution	740,410
2345	00019		19 Intercity Transit		Active	Full Reporter			Olympia-Laosy, WA	DR	00		33.681	29,800		32 123	33.68		12.634	28.947	29.881
f	00019		19 Intercity Transit		Active	Full Reporter			Olympia-Lacey, WA	MB	00	-	141,205	128,215		136,472	141,24		141,249	134,798	137,538
5	00019		19 Intercity Transit		Active	Full Reporter			Olympia-Lacey, WA	VP	00	-	91.063	128,213		93.109	99.62		96,690	92,213	93,298
8	00020		20 Kitsap Transit		Active	Full Reporter			Bremerton, WA	DR	DO	-	105.099	98,909		110,236	113.2		114.430	111.285	93,299
ğ.	00020		20 Kitsap Transit		Active	Full Reporter			Bremerion, WA	DT	PT	-	1000099	56,500		170,000	194.4		1 recent	11.3893	700,100



Local service data (agency website)



December 2018 Monthly Ridership Report

Ridership Summary | Executive Summary | Local Bus | Red Routes | Blue Routes | Green Routes | Other Community Connector I Light Bail | Park & Ride

Topics

(states, counties, places, ...)

Race and Ethnic Groups (race, ancestry, tribe)

EEO Occupation Codes

(everytives analysts)

Industry Codes (NAICS industry, ...

Note: For optimal results, we recommend you view this website with the most current Web browser

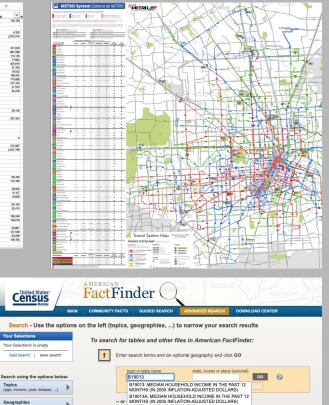
December 2018 (Fiscal Year 2019) Ridership Summary

Monthly Total Ridership

Monthly Total Ridership	Lo	cal Netwo		Commuter Network	Entire Network
December	Local Bus	Light Rail	Total	Park & Ride	Grand Total
2018	4,679,787	1,336,979	6,016,766	485,298	6,502,063
2017	4,613,832	1,309,054	5,922,886	489,719	6,412,605
Change	65,955	27,925	93,880	-4,421	89,458
Percent	1%	2%	2%	-1%	1%

Average Daily Ridership

Average Weekday	Local Netwo		Commute r Network	
December	Local Bus Light Rai	Total	Park & Ride	Grand Total
2018	184 761 54 819	239 580	27.118	266 698



(WHITE ALONE HOUSEHOLDER)

these are added to 'Your Selections

Select one or more Search Results and click View

· the Search Results are updated

Next, select Geographies (states, counties, cities, towns, etc.)

HOUSEHOLDER)

2

3

Selec B190138: MEDIAN HOUSEHOLD INCOME IN THE PAST 12 EEO Occupation Codes. MONTHS (IN 2005 INFLATION-ADJUSTED DOLLARS) (BLACK OR AFRICAN AMERICAN ALONE

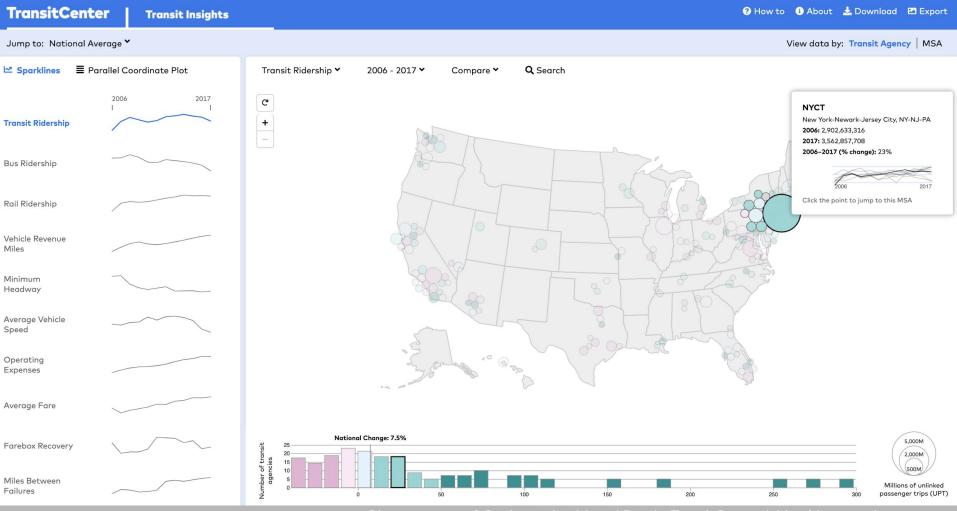
Route & schedule information. **PDFs!** (agency website)

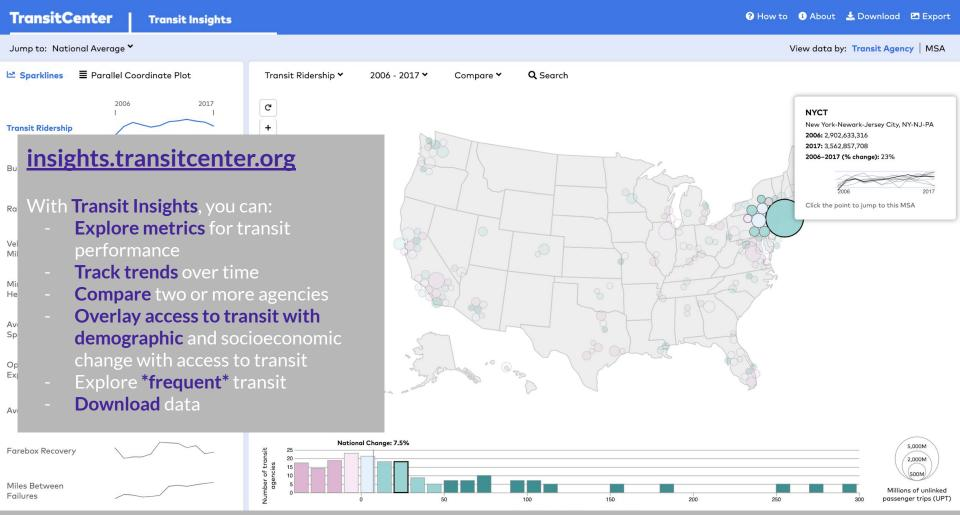
Mission Bend Transit Center	Bellaire & Dairy AsMord	Bellaire & Wilcrest	Bellaire & Gessner	PlazAmericas Shopping Center	Bellaire & Hillcroft	Bellaire Transit Center	Bellaire & Stella Link	TMC Transit Center
0	0	0	0	0	0	0	0	9
3:55am	4:03am	4:11am	4:21am	4:27am	4:33am	4:42am	4:50am	5:01ar
4:15	4:23	4:31	4:41	4:47	4:53	5:02	5:10	5:21
4:30	4:38	4:46	4:56	5:02	5:08	5:17	5:25	5:36
4:45	4:53	5:01	5:11	5:17	5:23	5:32	5:40	5:51
5:00	5:08	5:16	5:26	5:32	5:38	5:47	5:55	6:06
5:15	5:23	5:31	5:41	5:47	5:53	6:02	6:10	6:21
5:30	5:38	5:46	5:56	6:02	6:08	6:17	6:25	6:36
5:40 5:50	5:48 5:58	5:56 6:06	6:06 6:16	6:12 6:22	6:18 6:28	6:27 6:37	6:35	6:46 6:56
5:50 6:00	5:58	6:06	6:26	6:22	6:39	6:48	6:45 6:57	7:10
6:10	6:18	6:26	6:36	6:42	6:49	6:58	7:07	7:20
6:20	6:28	6:36	6:46	6:52	6:59	7:08	7:07	7:20
6:30	6:38	6:46	6:56	7:02	7:09	7:18	7:27	7:40
6:40	6:48	6:56	7:06	7:12	7:19	7:28	7:37	7:50
6:50	6:58	7:06	7:16	7:22	7:29	7:38	7:47	8:00
7:00	7:09	7:17	7:28	7:34	7:41	7:50	7:59	8:12
7:10	7:19	7:27	7:38	7:44	7:51	8:00	8:09	8-22
7:20	7:29	7:37	7:48	7:54	8:01	8:10	8:19	8:32
7:30	7:39	7:47	7:58	8:04	8:11	8:20	8:29	8:42
7:40	7:49	7:57	8:08	8:14	8:21	8:30	8:39	8:52
7:50	7:59	8:07	8:18	8:24	8:31	8:40	8:49	9:02
8:00	8:09	8:18	8:29	8:35	8:42	8:51	9:00	9:12
8:10	8:19	8:28	8:39	8:45	8:52	9:01	9:10	9:22
8:20	8:29	8:38	8:49	8:55	9:02	9:11	9:20	9:32
8:30	8:39	8:48	8:59	9:05	9:12	9:21	9:30	9:42
8:45 9:00	8:54	9:03 9:18	9:14 9:29	9:20 9:35	9:27 9:41	9:36	9:45 9:58	9:57 10:09
9:00 9:15	9:09 9:24	9:18 9:33	9:29 9:44	9:35	9:41 9:56	9:50 10:05	9:58	10:09
9:15 9:30	9:24 9:39	9:33 9:48	9:44 9:59	9:50	9:56	10:05	10:13	10:24
9:30	9:39	10:03	10:14	10:05	10:11	10:20	10:28	10:39
10:00	10:09	10:03	10:14	10:20	10:26	10:35	10:43	11:08
10:15	10:24	10:33	10:43	10:34	10:55	11:04	11:12	11:23
10:30	10:39	10:48	10:58	11:04	11:10	11:19	11:27	11:38
10:45	10:54	11:03	11:13	11:19	11:25	11:34	11:42	11:53
11:00	11:09	11:18	11:28	11:34	11:40	11:49	11:57	12:08
11:15	11:24	11:33	11:43	11:49	11:55	12:04pm	12:12pm	12:23
11:30	11:39	11:48	11:58	12:04pm	12:10pm	12:19	12:27	12:38
11:45	11:54	12:03pm	12:13pm	12:19	12:25	12:34	12:42	12:53
12:00pm	12:09pm	12:18	12:28	12:34	12:40	12:49	12:57	1:08
12:15	12:24	12:33	12:43	12:49	12:55	1:04	1:12	1:23
12:30	12:39	12:48	12:58	1:04	1:10	1:19	1:27	1:38
12:45	12:54	1:03	1:13 1:28	1:19	1:25	1:34	1:42	1:53 2:08
						1:49	1:57	

Standardized demographic data (Census)

Q's or comments?

Get in touch @Mary_LBee / @TransitCenter / ridership@transitcenter.org





Transit Insights Resources

insights.transitcenter.org

github.com/axismaps/ridership

Learn more & get in touch

- <u>Transitcenter.org</u> / ridership@transitcenter.org
- <u>axismaps.com</u>
- <u>https://www.interline.io/</u>

Data Sources

- <u>https://www.transit.dot.gov/ntd/ntd-data</u>
- <u>factfinder.census.gov</u>
- <u>https://lehd.ces.census.gov/</u>
- <u>https://transit.land/</u>
- <u>github.com/interline-io/transitland-frequen</u> <u>cy-exports</u>